

Santa Barbara Police Department Compstat June 2021

*Data may be skewed due to COVID 19 Santa Barbara City Council declared emergency proclamation on March 17th, 2020

Santa Barbara Police Department

June 2021 CompStat Executive Summary

Part 1 Crimes	April-21	May-21	June-21
Homicide	0	0	0
Rape	5	10	6
Robbery	10	9	5
Aggravated Assault	38	34	40
Residential Burglary	9	4	3
Commercial Burglary	21	7	10
Burglary/Theft from Vehicle	53	43	38
Grant Theft Auto	15	21	13
Other Theft	106	83	110
Arson	2	5	3

Gang Crimes	April-21	May-21	June-21
Gang Incidents	3	0	0
Gang Related	8	6	7

Traffic Report	April-21	May-21	June-21
Total Traffic Collisions	52	60	63
Pedestrian TC	4	3	7
Bicycle TC	6	6	7
Injury TC	29	36	37
DUI TC	11	17	5

Response Times	April-21	May-21	June-21
Priority 1 (P-3 7.0 Minutes)	5.5	7.0	5.8
Priority 2 (P-3 14.5 Minutes)	20.9	21.7	21.2
Priority 3 (P-3 30.0 Minutes)	44.7	38.4	44.4
Priority 4 (50.0 Minutes)	58.4	49.5	52.3

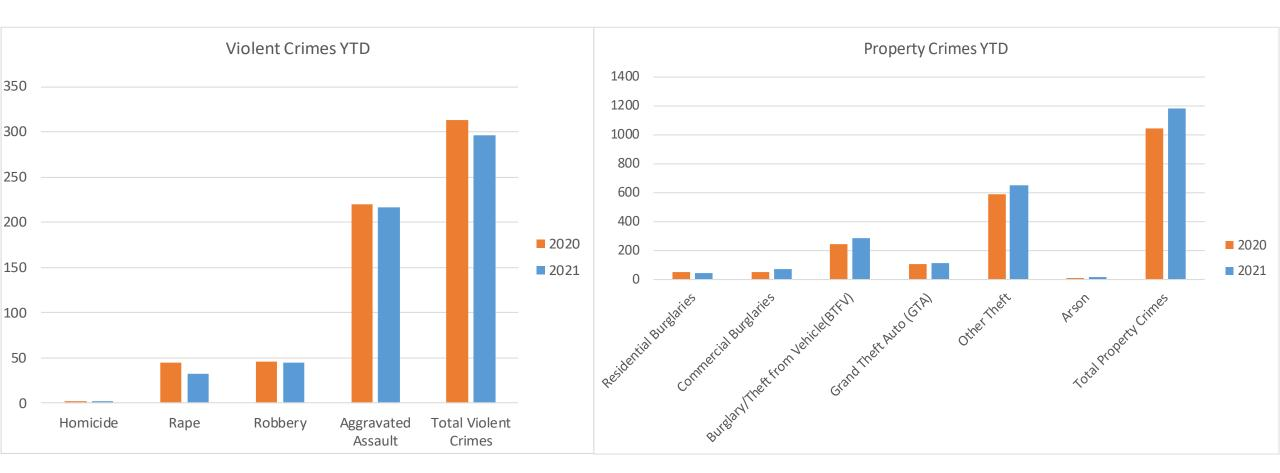
Field Activity	April-21	May-21	June-21
Felony Arrests	116	82	112
Misdemeanor Arrests	113	120	107
Cite Release	157	137	160
DUI Arrests	22	32	20
Sobering Station Admissions	1	1	2
Street Checks	240	239	227
Parking Citations*	4903	5043	5437
Traffic Cites-Department	143	249	46
Traffic Cites- Motors	87	135	39
Call Volume	2620	2659	2767
On View Activity	1166	1274	1188

Use of Force	April-21	May-21	June-21
Number of UOF	19	12	21

Part 1 Crimes

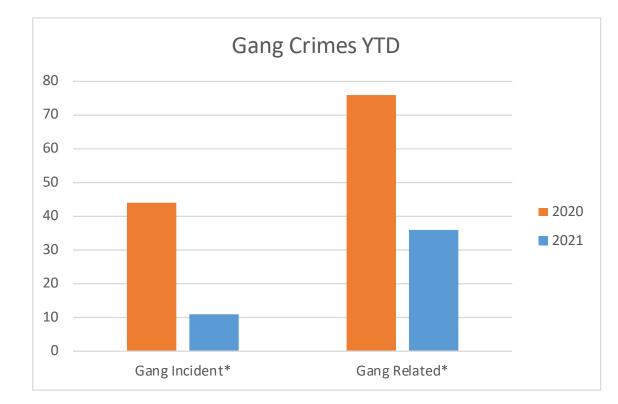
Crime Description	April-21	May-21	June-21	Percent Change	June-20	Percent Change	YTD-20	YTD-21	Percent Change
Homicide	0	0	0		0		2	2	0%
Rape	9	11	6	-45%	3	100%	45	32	-29%
Robbery	10	9	5	-44%	9	-44%	46	45	-2%
Aggravated Assault	38	35	40	14%	46	-13%	220	217	-1%
Total Violent Crimes	57	55	51	-7%	58	-12%	313	296	-5%
Residential Burglaries	9	4	3	-25%	5	-40%	46	43	-7%
Commercial Burglaries	21	7	10	43%	15	-33%	51	73	43%
Burglary/Theft from Vehicle(BTFV)	53	44	38	-14%	59	-36%	244	285	17%
Grand Theft Auto (GTA)	15	21	13	-38%	21	-38%	107	111	4%
Other Theft	108	86	110	28%	96	15%	587	649	11%
Arson	2	5	3	-40%	2	50%	10	16	60%
Total Property Crimes	208	167	177	6%	198	-11%	1045	1177	13%
Note: Data may be skewed									

Part 1 Crimes



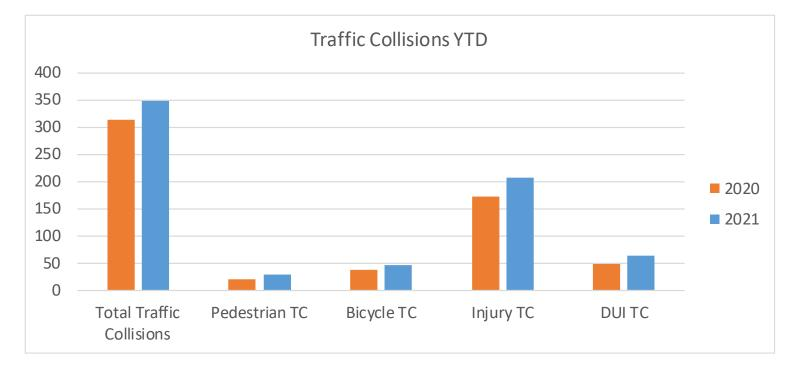
Gang Crimes

Crime Description	April-21	May-21	June-21	Percent Change	June-20	Percent Change	YTD-20	YTD-21	Percent Change
Gang Incident*	3	0	0	0%	7	-100%	44	11	-75%
Gang Related*	8	6	7	17%	10	-30%	76	36	-53%
Note: Data may	be skewed	due to CC	VID19						



Traffic Report

Traffic	April-21	May-21	June-21	Percent Change	June-20	Percent Change	YTD-20	YTD-21	Percent Change
Total Traffic Collisions	52	60	63	5%	61	3%	313	348	11%
Pedestrian TC	4	3	7	133%	2	250%	20	28	40%
Bicycle TC	6	6	7	17%	12	-42%	38	47	24%
Injury TC	29	36	37	3%	32	16%	172	207	20%
DUI TC	11	17	5	-71%	9	-44%	49	63	29%
Note: Data may	y be skewed a	due to COVID							



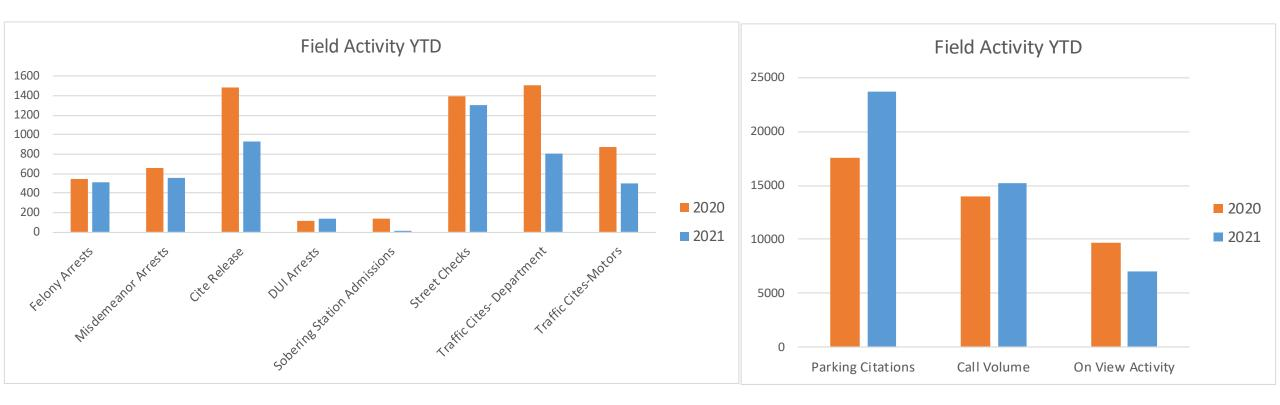
Response Times

Average Respon	April-21	May-21	June-21	
Priority 1	Avg Queue Time	2.1	2.4	2.6
P3 TARGET 7.0	Avg Drive Time	3.4	4.7	3.2
In-Progress (May result in	Avg Response Time	5.5	7.0	5.8
injury or death)	Number of Calls	51	60	68
Priority 2	Avg Queue Time	16.1	16.4	16.2
P3 TARGET 14.5	Avg Drive Time	4.8	5.3	5.0
In-Progress (May not result	Avg Response Time	20.9	21.7	21.2
in injury or death)	Number of Calls	1223	1261	1290
Priority 3	Avg Queue Time	36.7	33.1	36.8
P3 TARGET 30.0	Avg Drive Time	8.0	5.3	7.7
In progress (Alarms and	Avg Response Time	44.7	38.4	44.4
Investigations)	Number of Calls	480	425	441
Priority 4	Avg Queue Time	49.2	41.2	44.5
P3 TARGET 50.0	Avg Drive Time	9.1	8.3	7.8
Cold Investigation	Avg Response Time	58.4	49.5	52.3
	Number of Calls	774	806	851

Field Activity

Field Activity	April-21	May-21	June-21	Percent Change	June-20	Percent Change	YTD-20	YTD-21	Percent Change
Felony Arrests	116	82	112	37%	80	40%	544	517	-5%
Misdemeanor Arrests	113	120	107	-11%	72	49%	659	558	-15%
Cite Release	157	137	160	17%	187	-14%	1490	932	-37%
DUI Arrests	22	32	20	-38%	21	-5%	114	140	23%
Sobering Station Admissions	1	1	2	100%	6	-67%	135	6	-96%
Street Checks	240	239	227	-5%	194	17%	1399	1304	-7%
Parking Citations	4903	5043	5437	8%	3108	75%	17538	23728	35%
Traffic Cites- Department	142	213	46	-78%	220	-79%	1506	809	-46%
Traffic Cites-Motors	87	135	39	-71%	174	-78%	878	496	-44%
Call Volume	2620	2659	2767	4%	2499	11%	13976	15205	9%
On View Activity	1166	1274	1188	-7%	1257	-5%	9718	7029	-28%
Note: Data may be skewed du	e to COVID19								
*Parking citations missing for	Feb due to sys	tem change							

Field Activity



Use of Force

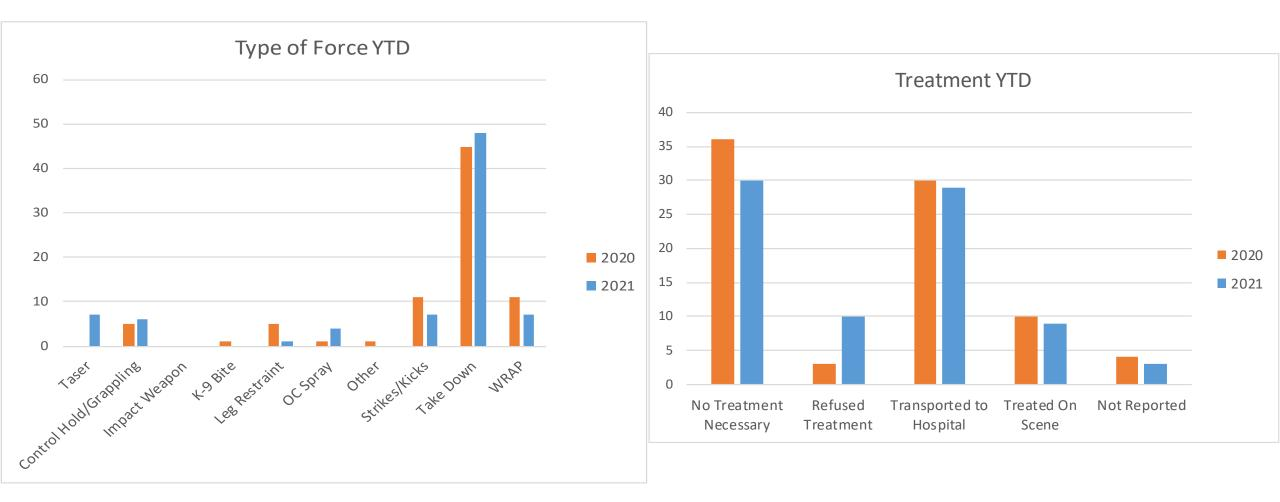
Use of Force Totals*	April-21	May-21	June-21	Percent Change	June-20	Percent Change	YTD-20	YTD-21	Percent Change
Number of UOF	19	12	21	75%	12	75%	83	81	-2%
Number of 148 PC/69 PC Reports	26	22	27	23%	21	29%	173	135	-22%
Type of Force**	April-21	May-21	June-21	Percent Change	June-20	Percent Change	YTD-20	YTD-21	Percent Change
Taser	1	0	1		0		0	7	
Control Hold/Grappling	1	0	2		1	100%	5	6	20%
Firearm	0	0	0		1	-100%	2	0	-100%
Extended Range Impact Weapon	0	0	0		0		1	1	0%
Impact Weapon	0	0	0		0		0	0	
K-9 Bite	0	0	0		0		1	0	-100%
Leg Restraint	0	1	0	-100%	1	-100%	5	1	-80%
OC Spray	1	1	2	100%	0		1	4	300%
Other	0	0	0		0		1	0	-100%
Strikes/Kicks	0	2	1	-50%	2	-50%	11	7	-36%
Take Down	14	8	12	50%	6	100%	45	48	7%
WRAP	2	0	3		1	200%	11	7	-36%
Treatment	April-21	May-21	June-21	Percent Change	June-20	Percent Change	YTD-20	YTD-21	Percent Change
No Treatment Necessary	9	5	4	-20%	4	0%	36	30	-17%
Refused Treatment	1	3	3	0%	1	200%	3	10	233%
Transported to Hospital	7	3	9	200%	4	125%	30	29	-3%
Treated On Scene	2	1	4	300%	1	300%	10	9	-10%
Not Reported	0	0	1		2	-50%	4	3	-25%
Grand Total	19	12	21	75%	12	75%	83	81	-2%
Note: Data may be skewed due t	o COVID19								

*Number of reports with use of force.

10

** Because more than one type of force could be used, the number of force type is based on a hierarchy rule. The type of force used that is highest on the hierarchy is reported

Use of Force



Use of Force

Percentage of Type of Force Used	June-21
Taser	5%
Control Hold/Grappling	10%
Firearm	0%
Extended Range Impact Weapon	0%
Impact Weapon	0%
K-9 Bite	0%
Leg Restraint	0%
OC Spray	10%
Other	0%
Strikes/Kicks	5%
Take Down	57%
WRAP	14%

